



- high quality furniture fittings

SISO Lighting 2008



Kitchen Lights



Kitchen and cupboard lights made of aluminium





Profile D





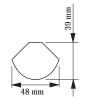
Recessed light with fluorescent lamp. Integrated ballast. 2 m cable with Schuko plug Lighting covers made of alu profiles and soft-tone acrylic glass

Model/Type	ArtNo.	Length
8 watt	10020	575 mm
13 watt	10021	795 mm



Profile E





Recessed light with energy saving lamp. Integrated ballast. 2 m cable with Schuko plug. Lighting covers made of alu profiles and

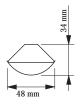
soft-tone acrylic glass.

Model/Type	ArtNo.	Length
11 watt	10033	430 mm
2 x 9 watt	10036	595 mm
2 x 11 watt	10039	895 mm



Profile HS





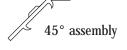
Recessed light with halogen lamps. External electronic transformer 60 VA. Switch 1,5 m cable with AMP-connector Lighting covers made of alu profiles and soft-tone acrylic glass.

Model/Type	ArtNo.	Length
2 x 20 watt 2 x 20 watt 3 x 20 watt	10042 10043 10044	450 mm 600 mm 900 mm



The lights are also available in special lengths and with plugs according to national specification

Mounting clips





Assembly examples









Kitchen light with integrated rail-system



Kitchen light with integrated rail-system made of aluminium profiles

electronic ballast integrated in the light tube

switch integrated in the profile

the rail (\emptyset 16 mm) fits with all available accessory parts

2 m connecting cable with plug

Model/Type	Wattage	ArtNo.	Length
Tubular KRDD 60	8 watt	10111	600 mm
Tubular KRDD 90	13 watt	10112	900 mm
Tubular KRDD 120	21 watt	10113	1200 mm



Advantages of the light

1. Electronic ballast

- immediate start of the tube
- longer lifetime of the tube
- no flickering of the tube

2. Switch integrated in the bottom of the profile

- you can assemble the lights side by side

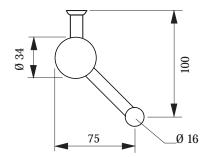
3. Easy assembly

- you can screw the light directly on the cupboard

Tubular KRDD









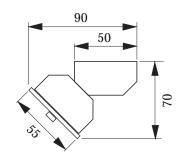
Kitchen light made of aluminium with glass cover - high quality furniture finish





Plateau K





Kitchen light made of aluminium with frosted glass cover

electronic ballast integrated in the light

switch integrated in the side plate.

Very easy to assemble - you must not open the light to fix it on the cupboard.

2 m connection cable with plug

Model/Type	Wattage	ArtNo.	Length
Plateau K 60	13 watt	10015	600 mm
Plateau K 100	21 watt	10016	1000 mm





Advantages of the light:

1. Electronic ballast

- Softstart of the tube
- longer lifetime of the tube
- higher lighting output
- no flickering of the tube

2. Glare-free illuminating

- the frosted glass cover scatters the light and guarantees a harmonic and glare-free illumination of the work surface

3. Easy assembly

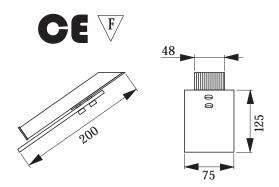
 the light will be fixed with a special profile - you must not remove the glass and the tube to fix the light.



Kitchen light with frosted glass cover



Emotion




Kitchen light with frosted glass cover 20 watt halogen lamp 1,5 m cable with AMP-connector

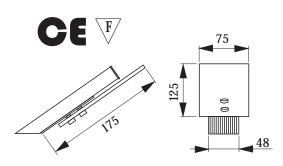
Model/Type	ArtNo.	Length
Emotion	10000	200 mm

Emotion 2-er Set 19000 Emotion 3-er Set 19001

Cupboard- or mirror light with frosted glass cover



Emotion A



Cupboard- or mirror light with frosted glass cover 20 watt halogen lamp 15 cm cable with AMP-connector

Model/Type Art.-No. Length Emotion A 30000 175 mm

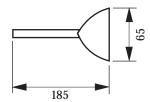
Emotion A 2-er Set 39000 Emotion A 3-er Set 39001

Illuminated shelf






Miss



Wall light with lightened pane of glass with fluorescent tube or LED-lights aluminium housing satinated pane of glass


1,5 m cable with euro-plug

Model/Type	Wattage	ArtNo.	Length
Miss 60	13 Watt	20250	600 mm
Miss 90	13 Watt	20251	900 mm





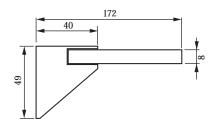
Glass board with integrated LED - lamp's





LED Bord S






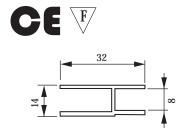
Glass bord made of aluminium profile with integrated LED lamp's, satinated glass pane, switch

2 m cable with AMP plug

Model/Type	lamps	ArtNo.	Length
LED Bord S 450	13xLED		450 mm
LED Bord S 600	18xLED		600 mm
LED Bord S 900	27xLED		900 mm

Glass board light with halogen- or LED-lamps





Light to stick behind glass shelves, made of aluminium profile with integrated halogen or LED lamps

2 m cable with AMP plug

special length can be realized

Model/Type	lamps	ArtNo.	Length
Glass Back H460 Glass Back H660 Glass Back L460	2x10 W 2x10 W 9xLED		460 mm 660 mm 460 mm
Glass Back L660	13xLED		660 mm

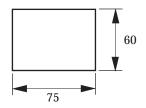
Kitchen light with acrylic glass cover





Quado K






Kitchen light with acylic glass cover 15 watt energy saving lamp 2 m cable with schuko plug

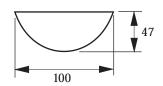
Model/Type Art.-No. Length Quado K alu 10140 260 mm

Kitchen light with acrylic glass cover



Solair K





Kitchen light with acylic glass cover 15 watt energy saving lamp 2 m cable with schuko plug

Model/type Art.-No. Length Solair K steel 10130 260 mm Solair K alu 10130 260 mm

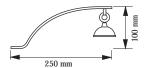


Cupboard or shelf-lights



Glas Twist





Halogen light made of glass with turnable dicroix spot Ø51 mm, 20 watt Ø51 mm

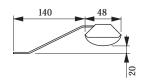
15 cm cable with AMP-connector

Model/Type	Colour	ArtNo.
Glas Twist	frosted glass	30010
Glas Twist	mastercarré	30011
Glas Twist	masterpoint	30012



Profile HAF





Cupboard light made of aluminium

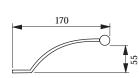
halogen lamp 20 watt, soft-tone acrylic cover 1,5 m cable with AMP-plug

Model/Type Colour Art.-No.
Profile HAF 20 alu 30090



Luna





Cupboard light made of chrome tube, halogen lamp 20 watt, soft-tone glass tube

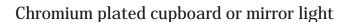
0,7 m cable with AMP-plug

Model/Type Colour Art.-No. Luna 400 chrome 30300



Bathroom- Mirrorand Cupboard-Lights









Chromium plated cupboard- or mirror light with fluorescent lamps 13 or 21 watt - minimal diameter of the tube Ø 34 mm

prismatic acrylic cover

external electronic ballast

Advantages: immediate start of the lamp, no flickering of the lamp

chromium plated metal bow

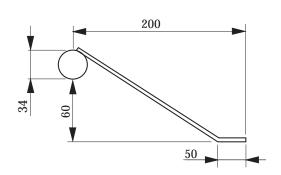
1m connecting cable with stripped ends

colour: chrome

Model/Type Wattage Length Art.-No. Tubular Stream C 65 650 mm 13 watt 30210 Tubular Stream C 100 30212 21 watt 1000 mm

Tubular Stream C







Advantage: high-class optic because you only see the light area of the tube. The sockets, which are visible at standard lights are covered





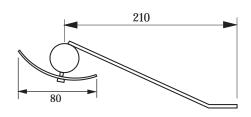
Special lengths are available at an order quantity of 100 pieces





Tubular Stream ASSML





- Mirror light with satinated cover
- external electronic ballast
- flat alu-metal bow
- 1m cable with stripped ends
- colour: alu

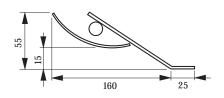
Model/Type	Wattage	ArtNo.	Length
Tubular Stream ASSML 50	8 Watt	30271	500 mm
Tubular Stream ASSML 70	24 Watt	30273	700 mm
Tubular Stream ASSML 100	21 Watt	30276	1000 mm
Tubular Stream ASSML 130	28 Watt	30278	1300 mm

Mirror- or bathroom light with satinated acrylic cover



Clou Stream





- Mirror light with satinated cover
- external electronic ballast
- flat alu-metal bow
- 1m cable with stripped ends
- colour: alu

Model/Type Length Wattage Art.-No. Clou Stream 600 2x9 Watt 30298 600 mm Clou Stream 800 24 Watt 30293 800 mm



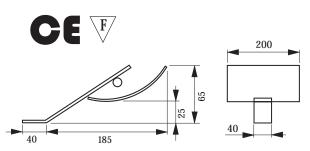
Special lengths are available at a order-quantity of 100 pieces



Cupboard light with acrylic cover



Clou Duo



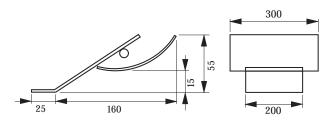
Cupboard light with soft-tone acrylic cover 2 x 10 or 2 x 20 watt halogen lamps 1,5 m cable with AMP-connector

Cupboard light with acrylic cover



Clou Big





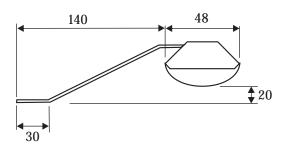
Cupboard light with soft-tone acrylic cover 2 x 10 or 2 x 20 watt halogen lamps 1,5 m cable with AMP-connector





Profile HAF





Cupboard light made of aluminium profiles with halogen lamps 20 watt

soft-tone covers for the halogen lamp

flat aluminium light bow

1,5 m cable with AMP-connector

colour: alu



Model/Type	Wattage	ArtNo.	Length
Profile HAF 20	20 watt	30090	200 mm
Profile HAF 35	2 x 20 watt	30091	350 mm
Profile HAF 70	3 x 20 watt	30093	700 mm



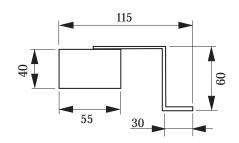
Special lengths are available at an order quantity of 100 pieces





Square A





- Cupboard light made from aluminium profiles with energy saving or fluorescent lamp
- satinated acrylic-glass cover
- integrated ballast
- flat alu-metal bow
- 1m connecting cable with stripped ends

colour: chrome and alu

Model/Type Length Wattage Art.-No. Square AC 13 Watt 30320 600 mm Square A 13 Watt 30311 650 mm

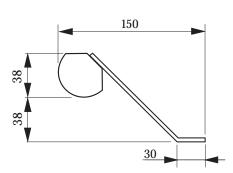
Mirror- or cupboard light made from aluminium profiles



- Cupboard light made from aluminium profiles with energy saving lamp
- satinated acrylic-glass cover
- integrated ballast
- flat alu-metal bow
- 1m connecting cable with stripped ends

Profile EA





Model/Type	Wattage	ArtNo.	Length
Profile EA	11 Watt	30071	556 mm

colour: alu



Special lenghts and types can be realized for orders of 100 pcs. at the minimum

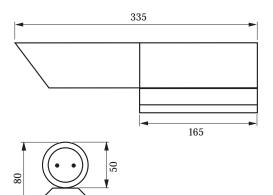
Mirror- and bathroom light





Mirror SW







Model/Type	Colour	ArtNo
Mirror SW	alu	20050
Mirror W	alu	20040
Mirror DW	alu	20060

Mirror- and bathroom light with switch or schuko socket special housing to assemble the light on walls or furniture 15 watt energy saving lamp. Mirror DW (2 x 15 watt) frosted acrylic glass cover clamp in the housing or connecting cable

Mirror W



Mirror DW



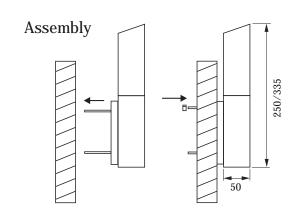






Mirror Set





Mirror- and bathroom light \underline{with} integrated switch and socket

 2×15 watt energy saving lamp or 2×40 watt E14 bulb

frosted acrylic glass or glass cover

Model/Type	Colour	ArtNo.
Mirror Set E	chrome	20020
Mirror Set K	chrome	20025





Mirror- and bathroom light $\underline{without}$ switch and socket

Model/Type	Colour	ArtNo.
Mirror E	chrome	20267
Mirror K	chrome	20275





Chromium plated wall- or mirror light made of aluminium profiles





Wall- or mirror light made of chromium plated aluminium profiles with a 13 watt fluorescent lamp - minimal diameter of the tube \emptyset 34 mm

prismatic acrylic cover - partly chromium plated <u>Advantage</u>: high-class optic because you only see the light area of the tube. The sockets, which are visible at standard lights, are covered

integrated <u>electronic</u> ballast <u>Advantage</u>: immediate start of the lamp no flickering of the lamp

connecting clamp in the tube

colour: chrome

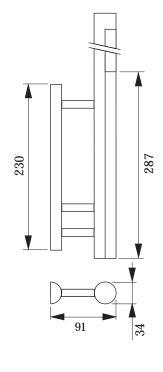
Model/Type Wattage Art.-No. Height Tubular Solitär C 84 13 watt 20190 840 mm



Special lengths are available at an order quantity of 100 pieces

Tubular Solitär C









Cupboard- and mirror light



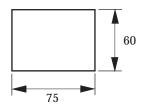


Example for application



Quado Quado S





rectangular bath- and mirror light with satinated acrylic cover

- with fluorescent or energy saving lampsatinated acrylic coverwith or without switch

- 1 m cable with stripped ends
- colour: chrome

Model/Type	Wattage	ArtNo.	Length
Quado	24 Watt	20266	600 mm
Quado	18 Watt	20073	662 mm
Quado	24 Watt	20075	700 mm
Quado	24 Watt	20270	800 mm
Quado S	15 Watt	20264	260 mm
Quado S	24 Watt	20265	700 mm

Cupboard- and mirror light





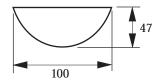


Example for application



Solair Solair S





bath- and mirror light with satinated acrylic cover


- with fluorescent or energy saving lampsatinated acrylic cover
- with or without switch
- 1 m cable with stripped ends
- colour: chrome

Model/Type	Wattage	ArtNo.	Length
Solair	24 Watt	20115	698 mm
Solair S Solair S	15 Watt 24 Watt	20263 20115	260 mm 698 mm



Living- and bedroom lights





Wardrobe light





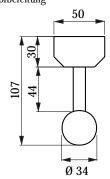
Wardrobe light with integrated fluorescent lamp ballast integrated in the assembly housing switch or sensor in front of the assembly housing plastic cover on the top of the profile for easier gliding and to protect the profile against scratching 2 m connecting cable with plug

Tubular S Tubular S Sensor









Model/Type	Wattage	ArtNo.	Length
Tubular S 58	8 watt	40030	580 mm
Tubular S 77	13 watt	40034	770 mm
Tubular S 88	13 watt	40038	880 mm
Tubular S 97	13 watt	40043	970 mm
Tubular S 116	13 watt	40047	1160 mm

Model/Type	Wattage	ArtNo.	Length
Tubular SS 58	8 watt	40050	580 mm
Tubular SS 77	13 watt	40054	770 mm
Tubular SS 88	13 watt	40062	880 mm
Tubular SS 97	13 watt	40057	970 mm
Tubular SS 116	13 watt	40059	1160 mm




plastic cover on the top of the profile for easier gliding of the coat hangers and to protect the profile against scratching.





Movement switch for automatic switch-on when you open the door

The light will be switched-off automatically after 3 minutes.





Special lengths can be realized at an order quantity of 100 pieces

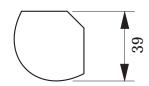


Wardrobe light with movement switch



Profile B





Furniture light made of aluminium with $\frac{1}{2}$

slim design, easy to assemble
with fluorescent tube or energy saving lamp
soft-tone acrylic glass cover

2 m cable with plug

colour: alu

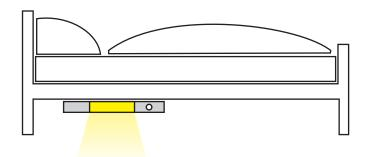
Model	Wattage	ArtNo	Length
Profile BL	8 W	40020	770 mm
Profile BE	9 W	40087	550 mm

Assembly examples

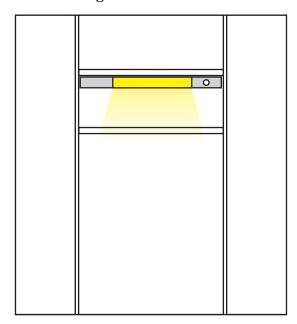




Orientation light under the bed



Wardrobe light



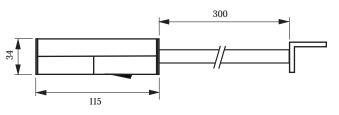
Reading-light made of aluminium with halogen lamp





Flex Point





Bed- and reading lamp made of aluminium profile
5 watt halogen lamp
switch integrated in the profile
acrylic glass cover
flexible metal tube
2 m cable with AMP-plug

Model/Type Wattage Art.-No. Length
Flex Point 5 watt 20000 300 mm

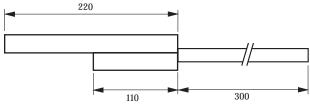
Flex Point 1-er Set 29000 Flex Point 2-er Set 29002

Sets with plug-in transformer 10 VA

Reading-light with tube-to-bed-adapter







Modell/Type Wattage Art.-No. Length Flex Point A 5 watt 20000 300 mm

Flex Point A 2-er Set 29012

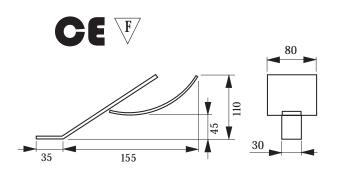
Sets with plug-in transformer 10 VA



Cupboard light with acrylic glass cover



Clou



Cupboard light with acrylic glass cover 10 or 20 watt halogen lamp 30 cm cable with AMP-connector

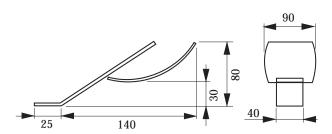
Model/Type Wattage Art.-No.
Clou 10 Watt 30240
Clou 20 Watt 30240

Cupboard light with acrylic glass cover



Clou R





Cupboard light with acrylic glass cover 10 or 20 watt halogen lamp 30 cm cable with AMP-connector

Model/Type Wattage Art.-No.

Clou R 10 Watt Clou R 20 Watt

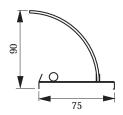
Cupboard light with acrylic glass cover











Cupboard light with acrylic glass cover 20 watt halogen lamp 20 cm cable with AMP-connector

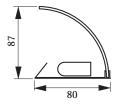
Model/Type	Wattage	ArtNo.	Length
Wave 150	20 Watt	30297	150 mm
Wave 300	2x20 Watt		300 mm

Cupboard light with acrylic glass cover









Cupboard light with acrylic glass cover T5 fluorescent compact light 1,5 m cable with Euro-plug

Model/Type	Wattage	ArtNo.	Length
Wave L	13 Watt		600 mm
Wave L	21 Watt		900 mm

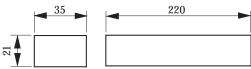


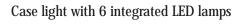
Drawer light with LED's and battery





Case LED CE F





touchless magnetic switch

9 volt battery or 2 m cable with AMP-connector


Model	Colour	Wattage	Art-No.
Case LED B	grey	0,7 W	40099
Case LED C	grey	0,7 W	

B = Battery C = cable

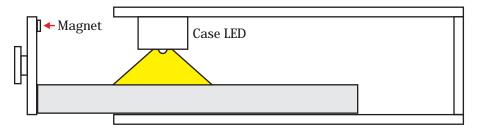


Example for Application

Drawer closed - light off!




Drawer opened - light on!



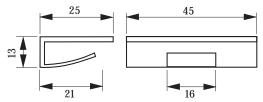
Clip light with integrated LED - lamp





Clip LED





Clip light with two integrated LED-lamps to clip a glass base of 4-10~mm thickness.

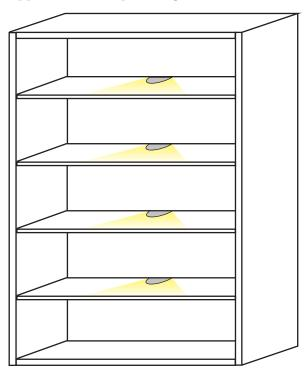
1 m cable with AMP-plug.

Available as single light or as set.

Model/Type	Colour	Wattage
Clip LED W	silver	0,25 W
Clip LED W	chrome	0,25 W
Clip LED B	silver	0,25 W
Clip LED B	chrome	0,25 W
W = light colour	white	
B = light colour	blue	



Application example in a glass cabinet (set of 4)



Advantages:

Clip light variable to be placed

a minimum of heat development

high durability

minimum wattage

high mechanic capacity

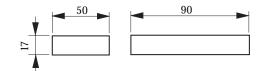






Twist Down





Surface mounted-, wall- or reading light with nine integrated LED lamps

70 degrees twistable

touchless magnetic switch

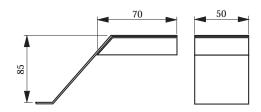
Model/type	colour	wattage
Twist Down	silver	1.0 W
Twist Down	silver/black	1.0 W
Twist Down	chrome	1.0 W

Cupboard light with LED´s



Nove Top





Cupboard light with 9 integrated LED-lamps

30 cm cable with AMP-plug

Model	colour	Wattage
Nove Top	silver/black	1.0 W
Nove Top	steel/black	1.0 W
Nove Top	chrome/black	1.0 W

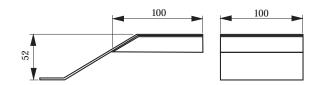
Cupboard light with LED's





Sedici Top





Cupboard light with 16 integrated LED-lamps

1,5 m cable with AMP-plug

Model	Colour	Wattage	Art. No.
Sedici Top	black	1.3 W	30322
Sedici Top	silver	1.3 W	30322



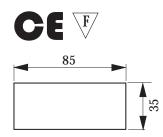
Wall- or cupboard light made of aluminium with frosted cover



Cover on the front side in different designs deliverable (ex. Stainless steel)

If mounted on the wall it can be used as illuminated shelf

Stratos DS



Wall- or cupboard made of aluminium profile with frosted acrylic cover.

Integrated T5 compact lamp

Switch integrated underneath the aluminium profile.

2 m cable with schuko plug

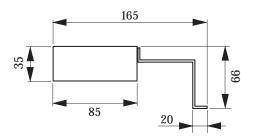
Modell/Type	Wattage	ArtNr.	Length
Stratos DS	13 Watt		600 mm
Stratos DS	21 Watt		900 mm
Stratos DS	28 Watt		1200 mm

$Cupboard\hbox{-} or mirror light made of aluminium profile$



Stratos A





- Cupboard light made of aluminium profile with fluorescent tube
- satinated acrylic cover with a decor coverage in front (design chooseable)
- flat bow
- 1,5 m cable with Euro plug

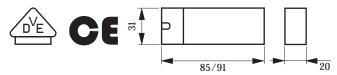
Colour: Aluminium/chrome

Model/TypeWattageArt. No.LengthStratos A13 Watt20285570 mmStratos A21 Watt20286900 mm

Electronic transformer





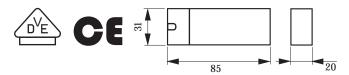


- Electronic transformer 60 and 105 VA
- 3 m connecting cable with Euro-plug
- 6 x AMP

Model/Type Power Art.No.
Eltra 60 60 VA tr0010
Eltra 105 105 VA tr0001

Electronic transformer with foot switch



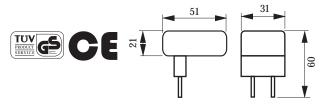


- Electronic transformer 60 VA
- 2 m cable/foot switch/4m cable for the transformer
- 6 x AMP

Model/Type Power Art.No. Eltra 60 F 60 VA tr0004

Electronic LED plug in transformer



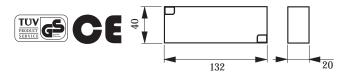


- Electronic LED plug transformer 400 mA
- 2 m cable 2xAMP or 5,8 m cable foot switch and 6 x AMP

Model/Type Power Art.No. AMP Steckertrafo AC 400 mA tr0023 2 fold Steckertrafo AC 400 mA tr0028 6 fold

Electronic LED Driver





- Electronic LED Driver 10W/800 mA
- 2 m cable
- 6 x AMP

Model/Type Power Art.No.

Driver AC 800 mA tr0024







- high quality furniture fittings

SISO A/S

Mileparken 11 Phone: (+45) 45 830 900 DK - 2740 Skovlunde (Copenhagen) Fax: (+45) 45 830 444

Denmark E-mail: siso@siso.dk Web: www.siso.dk